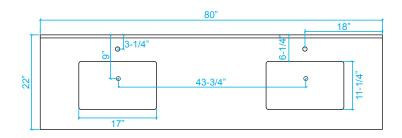
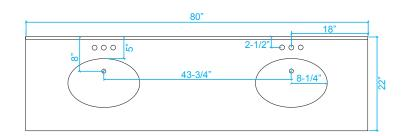
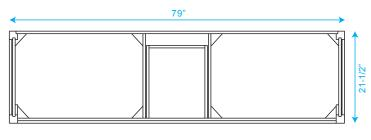
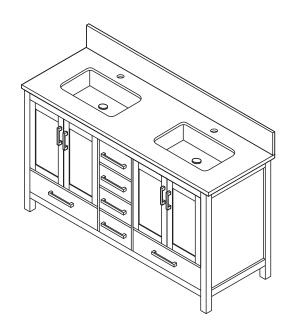
## WYNDHAM

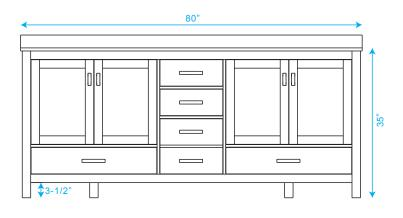


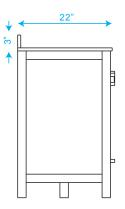


## TOP VIEW OF VANITY CABINET





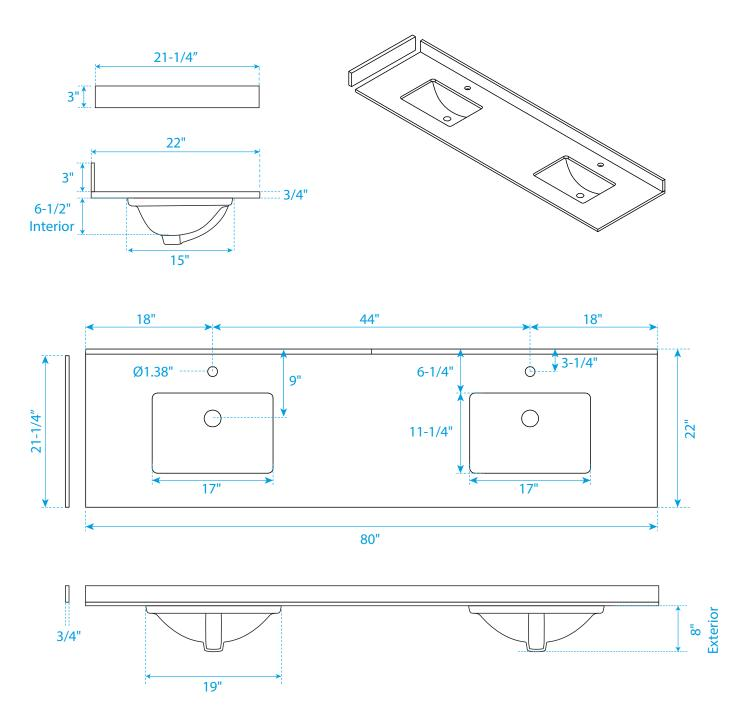




\*Note: Due to high probability of breakage, the backsplash comes in two pieces, cut from same piece. All measurements are  $\pm$  1/4".

WC-1414-80 Double Vanity

## WYNDHAM COLLECTION



Side splash is reversible.

Note: Due to high probability of breakage, the backsplash comes in two pieces, cut from the same piece. All measurements are  $\pm$  1/4".

WC-VCA-80-DBL-TOP